




# CAMPING



selfsat-service.de



### THAT'S US

High quality antennas and spare parts.

Discover the world of digital SAT reception at home or on the road with the unique products from Selfsat. Whether you simply want to receive digital programs, HDTV or UHD our products make it possible. Do you want to receive satellite programs without bulky offset antennas or to adjust the antenna in your mobile home at the antenna with the push of a button? With Selfsat flat and Camping antennas this is no longer a problem.

# YOUR FAITHFUL COMPANION FOR MANY YEARS

Your Selfsat antenna should be a faithful companion for many years. Therefore, our promise to plan the service in the long term. In the interest of the environment and sustainability we ensure make sure that no Selfsat antenna ends up on the scrap heap. We keep spare parts for all models in stock and repair them in our Selfsat Service Center in Vohenstrauss, Bavaria.





(A) fernsehen

sehr gut





Selfsat Snipe Mobil Camp Single

Preis/Leistung | SEHR GUT









YOUR SELFSAT DISTRIBUTOR

SHIFSAT

THAT'S US

# RELIABLE ONE

## **FULLY AUTOMATIC FLAT ANTENNA**

The fully automatic flat antenna is mainly designed for fixed installation fixed installation but also for mobile use. Secure locking while driving and automatic folding when starting the vehicle guarantee maximum safety and optimal protection. The Selfsat SNIPE V3 has its main electronics in the controller, the cabling is done with one control cable plus one, respectively two (for twin antennas) coaxial cables.



#### **TECHNICAL DATA**

Input frequency	10.7 ~ 12.75 GHz
Polarization	vertical / horizontal
Antenna gain	33.7 dBi @ 12.7 GHz
Size (WxDxH)	515 x 355 x 201 mm
Weight	10.3 kg
Min EIRP	50 dBW
Rotation range (elevation, azimuth, skew)	15° ~ 90° , 360° , -45° ~ +45°
Satellite change	DiSEqC 1.0 / 1.1
Satellite search time	180 seconds (typ.)
LNB output	1 / 2 outputs
LNB output frequency	950 ~ 2,150 MHz
LNB L.O. frequency	9.75 / 10.6 GHz
Operating temperature	-30 °C ~ +60 °C
Input voltage	DC 12 ~ 24 V
Power consumption	30 W (during search)

### **AVAILABLE WITH SINGLE / TWIN LNB**

#### Scope of delivery

- Fully automatic satellite antenna SNIPE V3
- Mounting plate\* for installation e.g. on the roof of a motor home
- Cigarette lighter cable
- Antenna cable (grey) 7m
- Controller SNIPE 3
- Controller bracket
- Controller cable (black) 7m
- Base pad
- Carrying case
- Cable holder
- Cable gland
- Allen key
- Fixing screws
- Operating instructions
- External power supply unit (optional - not included in delivery)





selfsat-service.de

#### Highlights

- Small and portable
- Extremely powerful
- Suitable for roof mounting
- Fully automatic alignment including skew
- Power equivalent to a 60 cm antenna
- Ultra waterproof with drainage system • 12 pre-programmed satellite positions

ALSO AVAILABLE

AS **BLACK LINE** 



The fully automatic flat antenna is mainly designed for fixed installation fixed installation but also for mobile use.

Secure locking while driving and automatic folding when starting the vehicle guarantee maximum safety as well as optimal protection. The Selfsat SNIPE 3R has its main electronics in the controller, the cabling is done with one control cable plus one, respectively two (for twin antennas) coaxial cables.





Input frequency	10.7 ~ 12.75 GHz
Polarization	vertical / horizontal
Antenna gain	33.7 dBi @ 12.7 GHz
Size (WxDxH)	515 x 355 x 201 mm
Weight	10.3 kg
Min EIRP	50 dBW
Rotation range (elevation, azimuth, skew)	15° ~ 90° , 360° , -45° ~ +45°
Satellite change	DiSEqC 1.0 / 1.1
Satellite search time	180 seconds (typ.)
LNB output	1 / 2 outputs
LNB output frequency	950 ~ 2,150 MHz
LNB L.O. frequency	9.75 / 10.6 GHz
Operating temperature	-30 °C ~ +60 °C
Input voltage	DC 12 ~ 24 V
Power consumption	30 W (during search)

AVAILABLE WITH
SINGLE / TWIN LNB

#### Scope of delivery

- Fully automatic satellite antenna SNIPE 3R
- Mounting plate\* for installation
   e.g. on the roof of a motor home
- Cigarette lighter cable
- Antenna cable (grey) 7m
- STB cable 1.5
- Controller SNIPE 3 R
- Controller holder
- Controller cable (black) 7m
- Remote Control
- Base pad
- Carrying case
- Cable holder
- Cable gland
- Allen key
- Fixing screws
- Operating instructions
- External power supply unit (optional not included in delivery)







#### Latest technology

ALSO AVAILABLE AS **BLACK LINE** 

- Support of DiSEqC 1.0 / 1.1
- Satellite switching with TV Remote Control

#### New design

• Optimized reception through improved design

#### **New controller**

- Easy management of up to 12 satellites
- Electronics in the controller and not in the antenna
- Easy software update via USB

#### Weatherproof

- Lightweight and rust resistant
- Integrated overvoltage protection
- Weatherproof with drainage system

#### **Remote Contro**

• Easy operation with the help of the included Remote Control

#### Additional features

- Major satellites are pre-programmed
- Fast alignment & skew adjustment by GPS
- Automatic retraction when vehicle is started
- Secure locking while driving



Controller



6







Input frequency	10.7 ~ 12.75 GHz
Polarization	vertical / horizontal
Antenna gain	33.7 dBi @ 12.7 GHz
Size (WxDxH)	515 x 355 x 201 mm
Weight	10.3 kg
Min EIRP	50 dBW
Rotation range (elevation, azimuth, skew)	15° ~ 90° , 360° , -45° ~ +45°
Satellite change	DiSEqC 1.0 / 1.1
Satellite search time	180 seconds (typ.)
LNB output	1 / 2 outputs
LNB output frequency	950 ~ 2,150 MHz
LNB L.O. frequency	9.75 / 10.6 GHz
Operating temperature	-30 °C ~ +60 °C
Input voltage	DC 12 ~ 24 V
Power consumption	30 W (during search)



Antenna



Mobile app



Remote Control

Single cable connection



Power inserter box

STB

 $\mathsf{TV}$ 

## **AVAILABLE WITH SINGLE / TWIN LNB**

SNIPE 4

#### Scope of delivery

- Fully automatic satellite antenna SNIPE 4
- BT Remote Control with OLED screen
- Mounting plate\* for installation e.g. on the roof of a motorhome
- Cigarette lighter cable
- Antenna cable (grey) 7m
- STB cable 1,5
- IP Box
- Base pad
- Cable holder
- Cable gland
- Allen key
- Fixing screws
- Instruction manual



Controller



#### **Bluetooth Remote Control**

- All functions controllable with Remote Control
- Display with status indicator


#### Single cable connection

• Easy installation with only one coaxial cable without additional controller

#### Mobile app

- Support of all operating functions
- Firmware update
- Troubleshooting with self-diagnosis
- Status display of the antenna function
- Use of GPS signal for faster satellite search

larger reception area, weather-stable reception everywhere in Europe. The Selfsat SNIPE Platinum allows the reception even under difficult conditions and at the edge of the reception area. The complete control system works via Bluetooth, a controller is superfluous. The user controls comfortably via his Bluetooth Remote Control (included in





Input frequency	10.7 ~ 12.75 GHz
Polarization	vertical / horizontal
Antenna gain	34.5 dBi @ 12.7 GHz
Size (WxDxH)	566 X 367 X 212 mm
Weight	11.6 kg
Min EIRP	48 dBW
Rotation range (elevation, azimuth, skew)	15° ~ 90° , 360° , -40° ~ +40°
Satellite change	DiSEqC 1.0 / 1.1
Satellite search time	180 seconds (typ.)
LNB output	1 / 2 outputs
LNB output frequency	950 ~ 2,150 MHz
LNB L.O. frequency	9.75 / 10.6 GHz
Operating temperature	-30 °C ~ +60 °C
Input voltage	DC 12 ~ 24 V
Power consumption	30 W (during search)







Remote Control









Power inserter box

STB

TV



**AVAILABLE WITH SINGLE / TWIN LNB** 

#### Scope of delivery

- SNIPE Platinum fully automatic satellite antenna
- BT Remote Control with OLED screen
- Mounting plate\* for installation e.g. on the roof of a motorhome
- Cigarette lighter cable
- Antenna cable (grey) 7m
- STB cable 1,5
- IP Box
- Base pad
- Cable holder
- Cable gland
- Allen key
- Fixing screws
- Instruction manual









**Bluetooth Remote Control** 

• Display with status indicator

• Easy installation with only one

Single cable connection



• All functions controllable with Remote Control

coaxial cable without additional controller















- Use of the GPS signal for
- Support of all operating functions
- Status display of the antenna function
- Troubleshooting with self-diagnosis



**FLAT ANTENNA** 













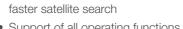












- Firmware update



**FULLY AUTOMATIC FLAT ANTENNA** 

The Selfsat SNIPE Air is the perfect outdoor solution. In addition to wired reception for the board TV, the antenna convinces antenna impresses above all with powerful WIFI performance. This antenna model is provided with digital converters digital converters, which allow you to receive satellite channels wirelessly on smartphones, tablets or notebooks. Up to 8 participants can independently receive different programs. The WIFI range of the antenna is about 80 m in clear view.

> **OFFERS THE TRANSMISSION TO 8 MOBILE DEVICES**
















- SAT>IP, this new technology is already implemented
- Allows to watch satellite TV on mobile devices
- Receive the desired program on the go: automatic alignment to the desired satellite at the touch of a button
- Tiresome antenna alignment is no longer necessary
- 9 satellites installed
- Very practical for mobile homes: ultra-flat design
- Suitable for permanent replacement
- Waterproof construction
- 8 x wireless reception on terminal via W-LAN
- 1 legacy output for 1 conventional satellite receiver



#### **TECHNICAL DATA**

Input frequency	10.7 ~ 12.75 GHz
Polarization	Linear (horizontal / vertical)
Antenna gain	33.7 dBi @ 12.7 GHz
Size (WxDxH)	454 x 316 x 199 mm
Weight	12.5 kg
Min EIRP	50 dBW
Rotation range (elevation, azimuth, skew)	15° ~ 90° , 360° , -60° ~ +60°
Satellite change	DiSEqC 1.0 / 1.1
Satellite search time	180 seconds (typ.)
LNB output	1 output
LNB output frequency	950 ~ 2,150 MHz
LNB L.O. frequency	9.75 / 10.6 GHz
Operating temperature	-20 °C ~ +60 °C
Input voltage	DC 12 ~ 24 V
Power consumption	70 W (during search)
WLAN connection	Supports IEEE 802.11 AC
Wireless transmission channels	8 channels simultaneously





#### Scope of delivery

- Fully automatic satellite antenna SNIPE Air
- Antenna cable 7 m
- Cigarette lighter adapter
- Mounting plate\* for installation e.g. on the roof of a motorhome
- Instruction manual
- Carrying case
- Mounting material



Connections



Controller





# THE UNCOMPLICATED ONE

MOBILE

**CAMPING ANTENNA** 

It couldn't be simpler: The Selfsat SNIPE MOBIL CAMP is the most uncomplicated solution for satellite reception without any installation effort. Simply set up the handy and lightweight antenna at the desired location, select the appropriate satellite using the controller controller - and you can enjoy your favorite programs in first-class quality.





Input frequency	10.7 ~ 12.75 GHz
Polarization	vertical / horizontal
Antenna gain	31.0 dBi
Size (WxDxH)	450 x 450 x 410 mm
Weight	4.7 kg
Min EIRP	51 dBW
Rotation range (elevation, azimuth)	5° ~ 90° / 360°
Satellite change	DiSEqC 1.0 / 1.1
Satellite search time	180 seconds (typ.)
LNB output	1 / 2 outputs
LNB output frequency	950 ~ 2,150 MHz
LNB L.O. frequency	9.75 / 10.6 GHz
Operating temperature	-20 °C ~ +60 °C
Input voltage	DC 12 ~ 24 V
Power consumption	30 W (during search)



#### Scope of delivery

• Fully automatic satellite antenna SNIPE MOBIL CAMP

**▼ SNIPE** MOBIL CAMP

- Control unit
- 10 m coaxial cable (for receiver)
- 10 m coaxial cable (for control unit)
- 12 V car connection cable















#### Highlights

- Dual anti-theft device
- Easy control via Remote Control
- Fast and accurate alignment
- Optional with 2 outputs for 2 receivers
- Up to 4 satellite positions pre-programmed
- Supports DiSEqC 1.0/1.1





	I
Input frequency	10.7 ~ 12.75 GHz
Polarization	vertical / horizontal
Antenna gain	33.7 dBi @ 12.7 GHz
Size (WxDxH)	660 x 660 x 315 mm
Weight	9.6 kg
Min EIRP	50 dBW
Rotation range (elevation, azimuth)	15° ~ 75° / 360°
Satellite change	DiSEqC 1.0 / 1.1
Satellite search time	180 seconds (typ.)
LNB output	1 / 2 outputs
LNB output frequency	950 ~ 2,150 MHz
LNB L.O. frequency	9.75 / 10.6 GHz
Operating temperature	-30 °C ~ +60 °C
Input voltage	DC 12 ~ 24 V
Power consumption	30 W (during search)

SNIPE DOME

SNIPE DOME



**AVAILABLE WITH SINGLE / TWIN LNB** 

#### Scope of delivery

- Fully automatic satellite antenna SNIPE DOME 2
- control unit
- Wall mount
- 1,5m coaxial cable (for receiver)
- 7m coaxial cable (for control unit)
- 12 V car connection cable
- Screw set
- Roof bushing
- Cable gland
- Instruction manual





selfsat-service.de

#### **Highlights**

- Roof mounting
- Extremely durable
- Fully automatic alignment

#### **Bluetooth Remote Control**

- All functions controllable with Remote Control
- Display with status indicator

#### Single cable connection

• Easy installation with only one coaxial cable without additional controller

#### Mobile App

- Support of all operating functions
- Firmware update
- Troubleshooting with self-diagnosis
- Status display of the antenna function
- Use of GPS signal for faster satellite search







#### **TECHNICAL DATA**

Input frequency	10.7 ~ 12.75 GHz
Polarization	vertical / horizontal
Antenna gain	33.7 dBi @ 12.7 GHz
Size (WxDxH)	800 x 685 x 300 mm
Weight	9.6 kg
Min EIRP	50 dBW
Rotation range (elevation, azimuth)	15° ~ 75° / 360°
Satellite change	DiSEqC 1.0 / 1.1
Satellite search time	120 seconds (typ.)
LNB output	1 / 2 outputs
LNB output frequency	950 ~ 2,150 MHz
LNB L.O. frequency	9.75 / 10.6 GHz
Operating temperature	-30 °C ~ +60 °C
Input voltage	DC 12 ~ 24 V
Power consumption	30 W (during search)



AVAILABLE WITH

SINGLE / TWIN LNB

#### Scope of delivery

- Fully automatic satellite antenna SNIPE DOME AD
- Control unit
- Wall mount
- 12 m coaxial cable (for receiver)
- 12 m coaxial cable (for control unit)
- 12 V car connection cable
- Screw set
- Roof bushing
- Cable gland
- Instruction manual





#### • Ful

#### Roof mounting

- noormounting
- Extremely durable
- Fully automatic alignment
- Slim and streamlined design







Input frequency	10.7 ~ 12.75 GHz
Polarization	vertical / horizontal
Antenna gain	33.7 dBi @ 12.7 GHz
Size (WxDxH)	660 x 660 x 310 mm
Weight	9.0 kg
Min EIRP	50 dBW
Rotation range (elevation, azimuth))	15° ~ 75° / 360°
Satellite change	DiSEqC 1.0 / 1.1
Satellite search time	120 seconds (typ.)
LNB output	1 output
LNB output frequency	950 ~ 2,150 MHz
LNB L.O. frequency	9.75 / 10.6 GHz
Operating temperature	-20 °C ~ +60 °C
Input voltage	DC 12 ~ 24 V
Power consumption	70 W (during search)
WLAN connection	Supports IEEE 802.11 AC
Wireless transmission channels	8 channels simultaneously



# SAT>IP\* Wireless ZERTIFIZIERT


#### Scope of delivery

- Fully automatic satellite antenna SNIPE DOME Air
- Control unit
- Wall mount
- 12 m coaxial cable (for receiver)
- 12 m coaxial cable (for control unit)
- 12 V car connection cable
- Screw set
- Roof bushing
- Cable gland
- Instruction manual





1 legacy output for 1 conventional satellite receiver
8 x wireless reception on the end device via WIFI





Input frequency	10.7 ~ 12.75 GHz
Polarization	vertical / horizontal
Antenna gain	35.0 dBi @ 12.7 GHz
Size (WxDxH)	573 x 508 x 149 mm
Weight	5.5 kg
Min EIRP	47 dBW
Rotation range (elevation, azimuth, skew)	0° ~ 145° / 360°, manual
Satellite change	DiSEqC 1.0 / 1.1
Satellite search time	120 seconds (typ.)
LNB output	1 / 2 outputs
LNB output frequency	950 ~ 2,150 MHz
LNB L.O. frequency	9.75 / 10.6 GHz
Operating temperature	-20 °C ~ +60 °C
Input voltage	DC 12 ~ 24 V
Power consumption	30 W (during search)

#### Scope of delivery

- Fully automatic satellite antenna CARAVAN PLUS
- Mounting plate for installation e.g. on the roof of a motorhome
- Cigarette lighter cable
- Antenna cable (grey) 7m
- STB cable 1,5m
- IP Box
- Cable holder
- Cable gland
- Fixing screws
- Instruction manual
- Remote Control available as accessory





SMALL, LIGHT,

**POWERFUL** 











FLY-WEGGA Calfsat Caravar



#### Single cable connection

• Easy installation with only one coaxial cable without additional controller

#### Highlights

- Low overall height: only 149 mm
- Fully automatic alignment
- Low weight: only 5.5 kg

#### **Automatic alignment**

• After switching on, the Caravan Plus aligns itself to the aligns itself automatically to the satellite Astra 19.2° East.

The new Selfsat Caravan Plus combines minimum space requirements space requirements with maximum reception performance. The special shape of the antenna allows high

gain with small size and wind load.

#### Mobile App

- Support of all operating functions
- Firmware update
- Troubleshooting with self-diagnosis
- Status display of the antenna function











#### **TECHNICAL DATA**

I ZOIIIIIOAZ BAIA		
Model	DISH 65	DISH 85
Input frequency	10.7 ~ 12.75 GHz	10.7 ~ 12.75 GHz
Polarization	vertical / horizontal	vertical / horizontal
Antenna gain	36.6 dBi @ 12.7 GHz	39.5 dBi @ 12.7 GHz
Dimensions parabolic reflector	660 x 710 mm	860 x 910 mm
Size (WxDxH)	660 x 885 x 184 mm	860 x 1106 x 184
Weight	12 kg	13.8 kg
Min EIRP	46 dBW	44 dBW
Rotation range (elevation, azimuth, skew)	0° ~ 145° / 360°, manual	0° ~ 145° / 360° , manual
Satellite change	DiSEqC 1.0 / 1.1	DiSEqC 1.0 / 1.1
Satellite search time	180 seconds (typ.)	180 seconds (typ.)
LNB output	1 output	1 / 2 outputs
LNB output frequency	950 ~ 2,150 MHz	950 ~ 2,150 MHz
LNB L.O. frequency	9.75 / 10.6 GHz	9.75 / 10.6 GHz
Operating temperature	-20 °C ~ +60 °C	-20 °C ~ +60 °C
Input voltage	DC 12 V	DC 12 V
Power consumption	50 W (during search)	50 W (during search)

AVAILABLE WITH

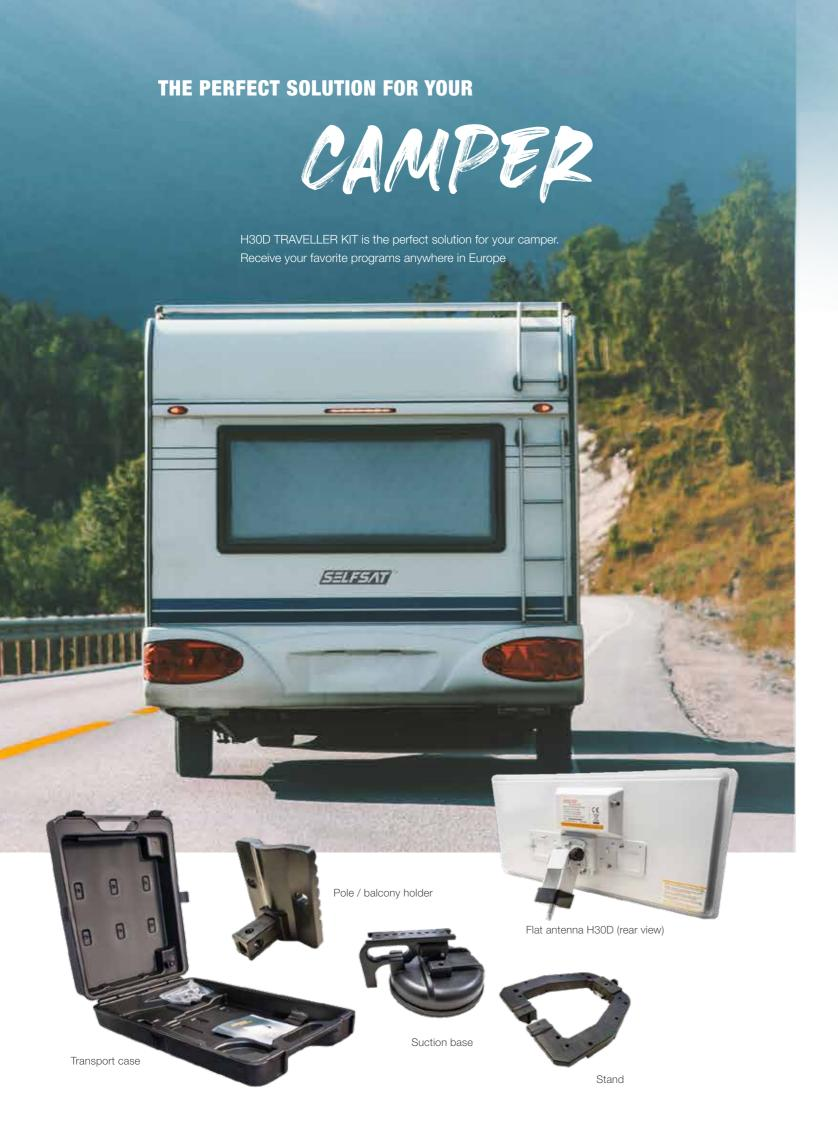
SINGLE / TWIN LNB

#### Scope of delivery

- Fully automatic satellite
  Antenna SNIPE DISH 65 / 85cm
- Controller
- Signal cable (7 meters)
- Controller / power supply cable (Note: Loose cable, self-mounting in the power supply)
- Mounting kit consisting of: Mounting plate, STB cable (3 meters), cable entry and screws
- LNB protection
- Instruction manual













#### **TECHNICAL DATA**

	T.
Input frequency	10.7 ~ 12.75 GHz
Polarization	vertical / horizontal
Antenna gain	33.7 dBi @ 12.7 GHz
Size (WxDxH)	547 x 277 x 58 mm
Weight	4.5 kg
Min EIRP	50 dBW
LNB output	1 output
LNB output frequency	950 ~ 1,950 MHz / 1,100 ~ 2,150 MHz
LNB L.O. frequency	9.75 / 10.6 GHz
Operating temperature	-30 °C ~ +60 °C
Band switching	0 KHz / 22 KHz
Bandumschaltung	0 KHz / 22 KHz





#### Highlights (Flat antenna H30D)

- Flat design
- Applicable for Ku-band satellites
- Full-featured reception including HD and UHD
- Installation solutions included (customized special mount with skew adjustment)



#### Scope of delivery

- Flat antenna H30D Traveller Kit
- Plastic case
- Stand
- Suction foot
- Mast / balcony holder
- Compass / Tool
- Screw set
- Instruction manual
- Single LNB (1 participant) already mounted









The Selfsat FLY product range offers a simple and uncomplicated way to transmit screen content wirelessly.







#### **TECHNICAL DATA**

Wifi-standard	IEEE 802.11n 5 GHz		
Wifi-security	IEEE WPA2-PSK		
Video decoder	Up to Full HD 1920x1080		
Input resolution	Max. 1080p		
Output resolution	Max. 1080p		
Interfaces	HDMI IN/OUT, USB, MIC, IR IN/OUT, DC		
Maximum range	30 m in the open field		
Power supply	DC 5V/2A (USB A plug)		

#### Scope of delivery

- Wireless transmission system FLY-100 / FLY-200
- IR receiver
- IR transmitter
- Instruction manual







#### Highlights

- Number of up to simultaneous receivers: 8
- Record and watch TV on mobile devices
- Transmission via Wifi
- Simple, intuitive operation





**FLY**100



**FLY**200

**PRODUCT OVERVIEW** 

#### **Automatic Flat Antennas**



Antennas	SNIPE V3	SNIPE 3R	SNIPE 4	SNIPE PLATINUM
Design	Flat Antenna	Flat Antenna	Flat Antenna	Flat Antenna
Control line	Yes	Yes	No	No
Controller	Yes	Yes	No	No
Remote Control	No	Yes	Yes	Yes
Skew (horizontal adjustment)	Auto	Auto	Auto	Auto
Rec. performance min EIRP dBW	50	50	50	48
Antenna gain dBi	33,7	33,7	33,7	34,5
Width mm	515	515	515	566
Height passive mm	201	201	201	212
Working range dia. mm	700	700	700	800
Weight kg	10,3	10,3	10,3	11,6
Availability as Twin - 2 participants	Yes	Yes	Yes	Yes
Power consumption during alignment	30 W	30 W	30 W	30 W

#### **GLOSSARY**

#### Antenna gain

The power gain of an antenna is given in dBi. This value is calculated from the size of the antenna and the power of the receiving part.

#### Illumination zone

Illumination zones indicate the area in which smooth television reception is possible. The size of the antenna plays a decisive role. The footprint of the satellite (footprint) is graphically projected onto the globe. The footprint indicates the geographic area in which reception with the antenna is possible

#### AZ (Azimuth) / EL (Elevation)

In general, the azimuth is a horizontal angle oriented to one horizontal angle oriented to a cardinal direction. The complementary vertical angle above the horizon is the elevation. Together the two angles describe a spatial viewing direction, for example to celestial bodies.

#### Cassegrain antenna

Named after the French naturalist N. Cassegrain, 17. century,
describes a low-noise directional antenna (mirror antenna) for
microwaves, in order to reduce the spatial dimensions, as in
the Cassegrain telescope. Twice to reduce the spatial dimensions.

MHz. of 950 - 2150 MH
signal can be transmitted
cable. In the low band, to
the LOF is 10,600 MHz

#### Flat antenna

A satellite flat antenna wants, like any other antenna, receive a signal. In the case of a Sat flat antenna this is a satellite signal. In order to receive this satellite signal satellite signal, a satellite flat antenna has many small mirrored channels. These are incorporated in the horizontal and vertical direction and guide the microwaves of the satellite signal to the receiver receiving part of the antenna, the LNB.

#### LNB

As a low-noise signal converter (from the English Low Noise block, or LNB, and low-noise converter, or LNC) is the first electronic signal converter located at the focal point of a parabolic antenna or in the of a panel antenna is the first electronic of a satellite reception system located at the focal point of a parabolic antenna or in the signal output of a panel antenna.

#### LNB L.O Frequenz

The LNB converts the satellite signal by mixing it with a local oscillator frequency (LOF) to a frequency range of 950 - 2150 MHz. of 950 - 2150 MHz. This allows the satellite signal to be signal can be transmitted via a well-shielded broadband coaxial cable. In the low band, the LOF is 9,750 MHz. In the Highband the LOF is 10.600 MHz

#### **Automatic Offset Antennas**







**Automatic Dome Antennas** 





Sat>IP Antennas



SNIPE DISH 65	SNIPE DISH 85	CARAVAN PLUS	MOBIL CAMP	SNIPE DOME AD	SNIPE DOME 2	DOME Air	SNIPE Air
Offset Antenna	Offset Antenna	Offset Antenna	Cassegrain Antenna	Dome Antenna	Dome Antenna	Dome Antenna	Flat Antenna
Yes	Yes	No	Yes	Yes	Yes	Yes	Yes
Yes	Yes	No	Yes	Yes	No	Yes	Yes
No	No	As an accessory	Yes	No	Yes	No	No
No	Auto	Manually	No	No	No	No	Auto
46	44	47	51	50	50	50	50
36,6	39,5	35	31	33,7	33,7	33,7	33,7
660	860	573	450	685	660	660	515
184	184	149	410	300	315	310	201
90	1200	700	450	800	660	660	700
12	13,8	5,5	4,7	9,6	9,6	9	12,5
No	Yes	Yes	Yes	Yes	Yes	No	No
50 W	50 W	30 W	30 W	30 W	30 W	70 W	70 W

#### Offset antenna

Almost all satellite dishes offered on the market are offset antennas. The focal point of an offset dish is not in the center of the is not in the center of the antenna, but has been moved downwards measures somewhat downward shifted.

#### SAT>IP

The Sat-over-IP technology describes a protocol and an IP-based architecture for the reception and distribution of digital satellite of digital satellite signals via a local area network. It is an alternative to the previous HF-based in-building distribution of DVB-S signals via coaxial cable.

#### Skew

This rotation of the signal and the antennas in relation to each other or more precisely this angular offset is called SKEW angle In practice, the antenna rotates to follow the relationship between the satellite and the receiver, taking into account the curvature of the earth to compensate for the curvature of the earth.

## **SYMBOL LEGEND**



Protected against moisture and water



Operable with Remote Control (included)



Control or reception with mobile devices possible



Single cable connection



Android compatible app in Playstore



iOS compatible app in Appstore



Bluetooth control



GPS tracking



#### Satco Europe GmbH

Waidhauser Str. 3 92648 Vohenstrauß www.satco-europe.de Fon: +49 (0)9651-92 42 48 - 0 Fax: +49 (0)9651-92 42 48 - 99 Mail: info@satco-europe.de